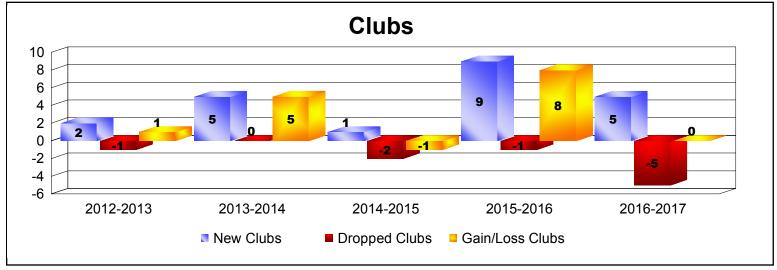
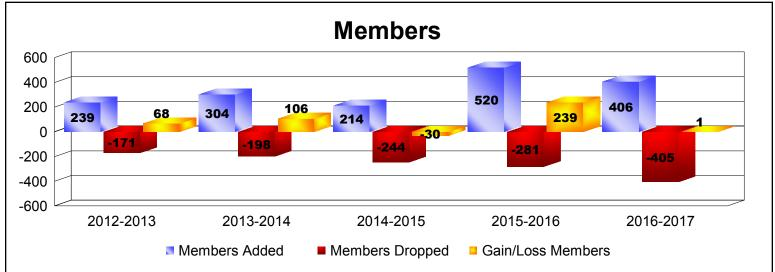
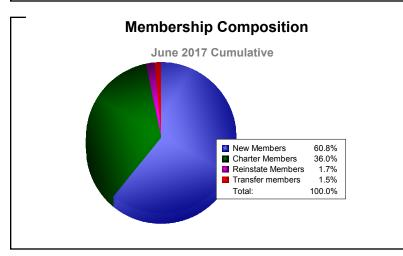
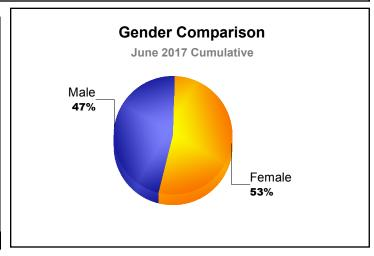
District G 1 As of June 2017 Cumulative

Year	New Clubs	Dropped Clubs	Gain/ Loss Clubs	New Members	Charter Members	Reinstate Members	Transfer Members	Total Member Added	Total Members Dropped	Gain/ Loss Members
2012-2013	2	-1	1	135	42	60	2	239	-171	68
2013-2014	5	0	5	158	138	7	1	304	-198	106
2014-2015	1	-2	-1	164	45	4	1	214	-244	-30
2015-2016	9	-1	8	271	236	7	6	520	-281	239
2016-2017	5	-5	0	247	146	7	6	406	-405	1
Average	4	-2	3	195	121	17	3	337	-260	77









MBR0065 Page 1 of 1 7/21/2017 12:49:00PM